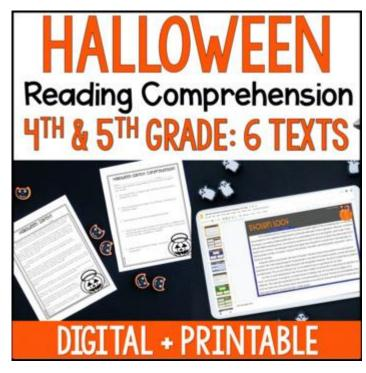
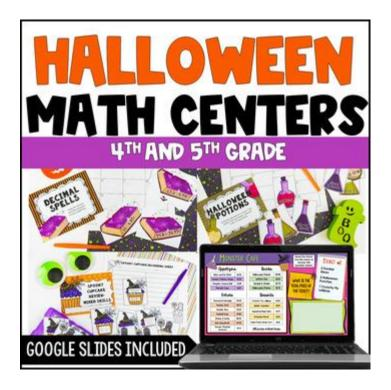
WANT MORE HALLOWEEN RESOURCES?

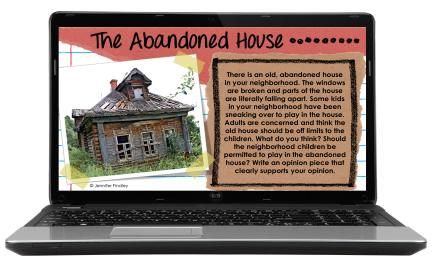
check these out for





IMPORTANT GOOGLE SLIDES INFORMATION

- 1. Make sure you're logged in under the Google Account that you want to use the file with, which is most likely your school account.
- 2. Click on the link below to access the digital resource. The webpage will ask you to **make a copy**. By default, Google Drive will save your copy in your main drive, not a folder.




CLICK HERE TO COPY TO YOUR DRIVE.

- 3. To assign students pages from the Google Slides file, make a copy of your master. (You can do this by right-clicking on the file, or while the file is open, going to FILE > MAKE A COPY.)
- 4. Rename your new copy. Delete any pages you don't want to assign.
- 5. If you're using the file with Google Classroom, <u>make sure you</u> make a copy for each student. Otherwise, all of your students will be editing the same copy.

Click here for a step-by-step guide for assigning Google Slides through Google Classroom.

The Abandoned House

Name: _____ Date: _____



There is an old, abandoned house in your neighborhood. The windows are broken and parts of the house are literally falling apart. Some kids in your neighborhood have been sneaking over to play in the house. Adults are concerned and think the old house should be off limits to the children. What do you think? Should the neighborhood children be permitted to play in the abandoned house? Write an opinion piece that clearly supports your opinion.

Use this space for pre-writing notes:

The Abandoned House

Name: _____ Date: _____

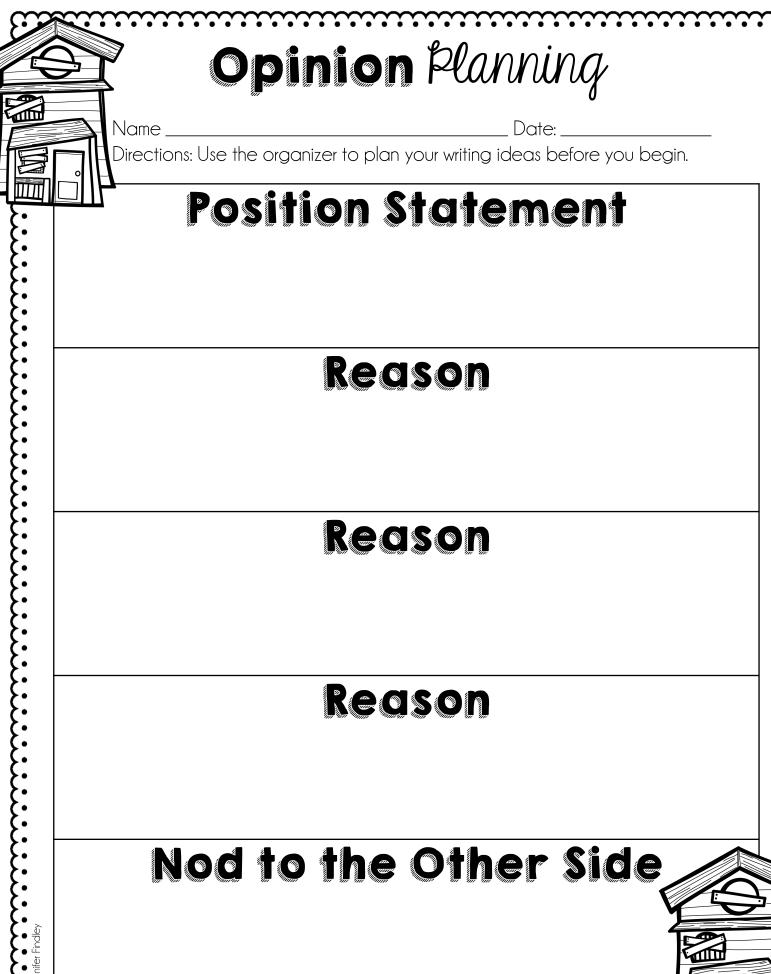


There is an old, abandoned house in your neighborhood. The windows are broken and parts of the house are literally falling apart.

Some kids in your neighborhood have been sneaking over to play in the house. Adults are concerned and think the old house should be off limits to the children. What do you think?

Should the neighborhood children be permitted to play in the abandoned house? Write an opinion piece that clearly supports your opinion.

Use this space for pre-writing notes:



Opinion Planning

Name Directions: Use the organizer to plan your v	Date: writing ideas before you begin.
Introduction: How will you hook the remain point?	eader? What is your position statement or
Paragraph 1: What reason will you w details will you include?	rite in this paragraph? What supporting
Paragraph 2: What reason will you w details will you include?	rite in this paragraph? What supporting
Paragraph 3: What reason will you w details will you include?	vrite in this paragraph? What supporting
Conclusion: How will you leave the re overall opinion?	eader satisfied? How will you sum up your



This resource was created by Jennifer Findley.

- It **may** be printed and photocopied for single classroom use.
- It **may** be placed on secure learning management systems or platforms such as Canvas and Google Classroom.
- It <u>may not</u> be put on the open, searchable, unsecure Internet, sold, or distributed in any other form.

Check out my store for more resources for grades 3-5.



Follow my blog for updates and freebies.

www.JenniferFindley.com

Thanks!
Jennifer Findley









